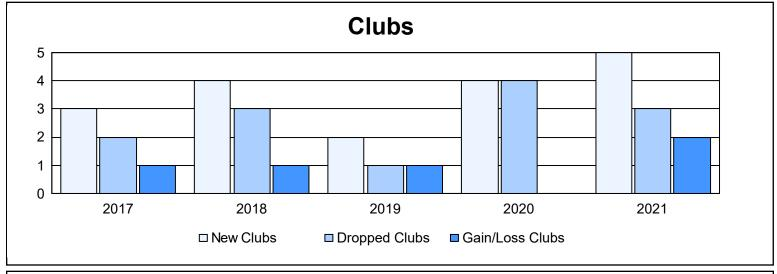
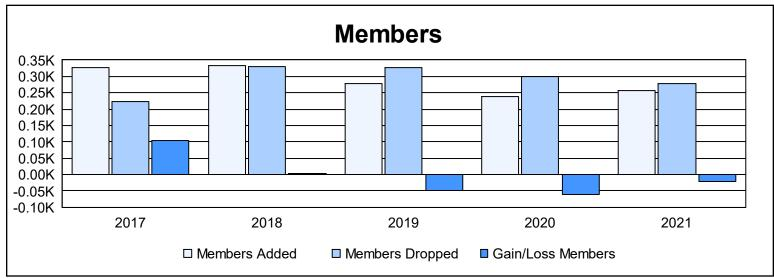
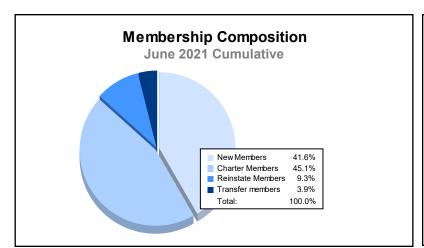
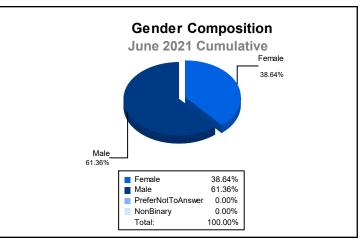
District B 1 As of June 2021 Cumulative

Year	New Clubs	Dropped Clubs	Gain/ Loss Clubs	New Members	Charter Members	Reinstate Members	Transfer Members	Total Member Added	Total Members Dropped	Gain/ Loss Members
2016-2017	3	2	1	215	87	24	1	327	224	103
2017-2018	4	3	1	195	106	28	4	333	331	2
2018-2019	2	1	1	193	56	22	7	278	328	-50
2019-2020	4	4	0	77	93	56	12	238	298	-60
2020-2021	5	3	2	107	116	24	10	257	279	-22
Average	4	3	1	157	92	31	7	287	292	-5









MBR0065 Page 2 of 2 11/15/2021 2:32:03AM